

# **POST EVENT SURVEY - ASPSS 2021**

ASPSS 1<sup>st</sup> edition, exceeded our expectations when it comes to participants satisfaction. We thank all the attendees, the Boeing Company and Missouri Department of Economic Development for their contribution. You'll find below a sample of questions and answers from the respondents and a reflection of what we call a great success.

# **KEY FACTS AND FIGURES**

√ 1000+ Scheduled meetings

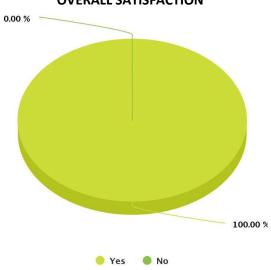
√ 14 meetings on average per vendor

√ 15 meetings on average per buyer

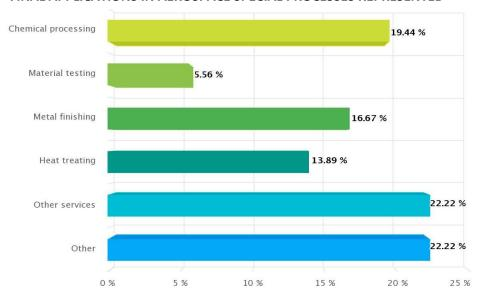
## **CAPABILITIES, SERVICES & APPLICATIONS REPRESENTED**

# Manufacturing 15.56 % Engineering 22.22 % Processes 24.44 % Technologies, Equipment, Systems 17.78 % Other 20.00 %

# **OVERALL SATISFACTION**

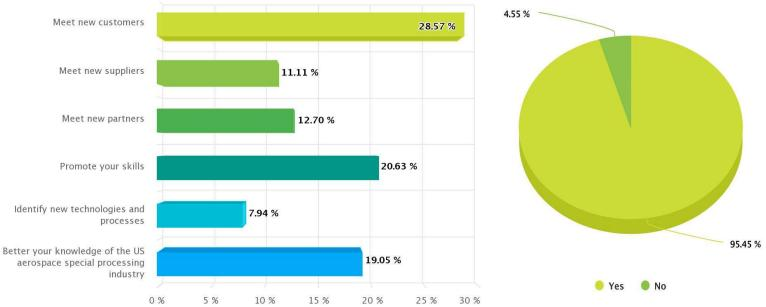


### FINAL APPLICATIONS IN AEROSPACE SPECIAL PROCESSES REPRESENTED

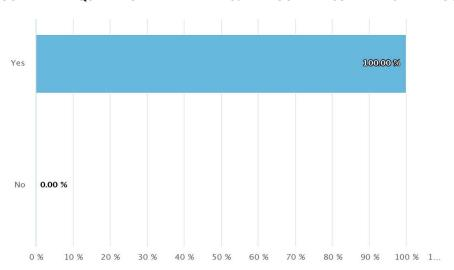




### WERE THESE EXPECTATIONS MET?



### HOW WOULD YOU RATE THE QUALITY OF THE ATTENDES? DID YOU MEET COMPANIES THAT YOU SELECTED?



# WHAT DID YOU THINK OF THE QUALITY OF ATTENDING COMPANIES THAT YOU SELECTED?

# **HOW MANY CONTACTS ARE WORTH A FOLLOW-UP?**

